


Dear Parent or Guardian:

Your child has access to award-winning digital resources through Kids A-Z, Learning A-Z's website created for students. After your child logs in, each website your child's teacher has subscribed to is shown. Your child can work on assignments or select other resources for reading and writing practice.

#### Website Resources for Your Student


	eBooks and eQuizzes at just-right reading levels (In English and Spanish)*
---	--


\* Access resources on mobile devices by downloading the Kids A-Z app from the app store. Data rates may apply.

#### Kids A-Z Login Instructions

Step 1: Go to [www.kidsa-z.com](http://www.kidsa-z.com)

Step 2: Enter or choose the teacher's username, acekinders

Step 3: Your child finds his or her username on the class chart,  Angel Jarrell

Step 4: Your child enters his or her password, 

#### How to Register for and Receive Progress Reports

If you would like to receive activity and progress reports for your child and send him or her messages, you can register for parent access from your child's teacher. Once the teacher approves access, you can view reports and send your child messages by clicking on the parent link at the top of the screen at [www.kidsa-z.com](http://www.kidsa-z.com). Here are the three options for requesting access:

- After your child logs in, click on the green parent button at the top right of the screen and enter your email address.
- Send your email address(es) to your child's teacher at [soea\\_lzacharias@tccsa.net](mailto:soea_lzacharias@tccsa.net)
- Clip and fill out the form below and return it to your child's teacher.

TEACHER NAME: acekinders

STUDENT NAME: Angel Jarrell

PARENT E-MAIL ADDRESS(ES): \_\_\_\_\_


SIGNATURE: \_\_\_\_\_ DATE: \_\_\_\_\_



Dear Parent or Guardian:

Your child has access to award-winning digital resources through Kids A-Z, Learning A-Z's website created for students. After your child logs in, each website your child's teacher has subscribed to is shown. Your child can work on assignments or select other resources for reading and writing practice.

#### Website Resources for Your Student

	eBooks and eQuizzes at just-right reading levels (In English and Spanish)*
---	--


\* Access resources on mobile devices by downloading the Kids A-Z app from the app store. Data rates may apply.

#### Kids A-Z Login Instructions

Step 1: Go to [www.kidsa-z.com](http://www.kidsa-z.com)

Step 2: Enter or choose the teacher's username, acekinders

Step 3: Your child finds his or her username on the class chart,  Arianna Miller

Step 4: Your child enters his or her password, 

#### How to Register for and Receive Progress Reports

If you would like to receive activity and progress reports for your child and send him or her messages, you can register for parent access from your child's teacher. Once the teacher approves access, you can view reports and send your child messages by clicking on the parent link at the top of the screen at [www.kidsa-z.com](http://www.kidsa-z.com). Here are the three options for requesting access:

- After your child logs in, click on the green parent button at the top right of the screen and enter your email address.
- Send your email address(es) to your child's teacher at [soea\\_lzacharias@tccsa.net](mailto:soea_lzacharias@tccsa.net)
- Clip and fill out the form below and return it to your child's teacher.

TEACHER NAME: acekinders

STUDENT NAME: Arianna Miller

PARENT E-MAIL ADDRESS(ES): \_\_\_\_\_


SIGNATURE: \_\_\_\_\_ DATE: \_\_\_\_\_



Dear Parent or Guardian:

Your child has access to award-winning digital resources through Kids A-Z, Learning A-Z's website created for students. After your child logs in, each website your child's teacher has subscribed to is shown. Your child can work on assignments or select other resources for reading and writing practice.

#### Website Resources for Your Student


	eBooks and eQuizzes at just-right reading levels (In English and Spanish)*
---	--



\* Access resources on mobile devices by downloading the Kids A-Z app from the app store. Data rates may apply.

#### Kids A-Z Login Instructions

Step 1: Go to [www.kidsa-z.com](http://www.kidsa-z.com)

Step 2: Enter or choose the teacher's username, acekinders

Step 3: Your child finds his or her username on the class chart,  Beau Persinger

Step 4: Your child enters his or her password,  

#### How to Register for and Receive Progress Reports

If you would like to receive activity and progress reports for your child and send him or her messages, you can register for parent access from your child's teacher. Once the teacher approves access, you can view reports and send your child messages by clicking on the parent link at the top of the screen at [www.kidsa-z.com](http://www.kidsa-z.com). Here are the three options for requesting access:

- After your child logs in, click on the green parent button at the top right of the screen and enter your email address.
- Send your email address(es) to your child's teacher at [soea\\_lzacharias@tccsa.net](mailto:soea_lzacharias@tccsa.net)
- Clip and fill out the form below and return it to your child's teacher.

TEACHER NAME: acekinders

STUDENT NAME: Beau Persinger

PARENT E-MAIL ADDRESS(ES): \_\_\_\_\_


SIGNATURE: \_\_\_\_\_ DATE: \_\_\_\_\_



Dear Parent or Guardian:

Your child has access to award-winning digital resources through Kids A-Z, Learning A-Z's website created for students. After your child logs in, each website your child's teacher has subscribed to is shown. Your child can work on assignments or select other resources for reading and writing practice.

#### Website Resources for Your Student


	eBooks and eQuizzes at just-right reading levels (In English and Spanish)*
---	--



\* Access resources on mobile devices by downloading the Kids A-Z app from the app store. Data rates may apply.

#### Kids A-Z Login Instructions

Step 1: Go to [www.kidsa-z.com](http://www.kidsa-z.com)

Step 2: Enter or choose the teacher's username, acekinders

Step 3: Your child finds his or her username on the class chart,  Braxton Rowe

Step 4: Your child enters his or her password,  

#### How to Register for and Receive Progress Reports

If you would like to receive activity and progress reports for your child and send him or her messages, you can register for parent access from your child's teacher. Once the teacher approves access, you can view reports and send your child messages by clicking on the parent link at the top of the screen at [www.kidsa-z.com](http://www.kidsa-z.com). Here are the three options for requesting access:

- After your child logs in, click on the green parent button at the top right of the screen and enter your email address.
- Send your email address(es) to your child's teacher at [soea\\_lzacharias@tccsa.net](mailto:soea_lzacharias@tccsa.net)
- Clip and fill out the form below and return it to your child's teacher.

TEACHER NAME: acekinders

STUDENT NAME: Braxton Rowe

PARENT E-MAIL ADDRESS(ES): \_\_\_\_\_


SIGNATURE: \_\_\_\_\_ DATE: \_\_\_\_\_



Dear Parent or Guardian:

Your child has access to award-winning digital resources through Kids A-Z, Learning A-Z's website created for students. After your child logs in, each website your child's teacher has subscribed to is shown. Your child can work on assignments or select other resources for reading and writing practice.

#### Website Resources for Your Student


	eBooks and eQuizzes at just-right reading levels (In English and Spanish)*
---	--



\* Access resources on mobile devices by downloading the Kids A-Z app from the app store. Data rates may apply.

#### Kids A-Z Login Instructions

Step 1: Go to [www.kidsa-z.com](http://www.kidsa-z.com)

Step 2: Enter or choose the teacher's username, acekinders

Step 3: Your child finds his or her username on the class chart,  Braxton Rowe

Step 4: Your child enters his or her password,  

#### How to Register for and Receive Progress Reports

If you would like to receive activity and progress reports for your child and send him or her messages, you can register for parent access from your child's teacher. Once the teacher approves access, you can view reports and send your child messages by clicking on the parent link at the top of the screen at [www.kidsa-z.com](http://www.kidsa-z.com). Here are the three options for requesting access:

- After your child logs in, click on the green parent button at the top right of the screen and enter your email address.
- Send your email address(es) to your child's teacher at [soea\\_lzacharias@tccsa.net](mailto:soea_lzacharias@tccsa.net)
- Clip and fill out the form below and return it to your child's teacher.

TEACHER NAME: acekinders

STUDENT NAME: Braxton Rowe

PARENT E-MAIL ADDRESS(ES): \_\_\_\_\_


SIGNATURE: \_\_\_\_\_ DATE: \_\_\_\_\_



Dear Parent or Guardian:

Your child has access to award-winning digital resources through Kids A-Z, Learning A-Z's website created for students. After your child logs in, each website your child's teacher has subscribed to is shown. Your child can work on assignments or select other resources for reading and writing practice.

#### Website Resources for Your Student


	eBooks and eQuizzes at just-right reading levels (In English and Spanish)*
---	--


\* Access resources on mobile devices by downloading the Kids A-Z app from the app store. Data rates may apply.

#### Kids A-Z Login Instructions

Step 1: Go to [www.kidsa-z.com](http://www.kidsa-z.com)

Step 2: Enter or choose the teacher's username, acekinders

Step 3: Your child finds his or her username on the class chart,  Daxton Johnstone

Step 4: Your child enters his or her password, 

#### How to Register for and Receive Progress Reports

If you would like to receive activity and progress reports for your child and send him or her messages, you can register for parent access from your child's teacher. Once the teacher approves access, you can view reports and send your child messages by clicking on the parent link at the top of the screen at [www.kidsa-z.com](http://www.kidsa-z.com). Here are the three options for requesting access:

- After your child logs in, click on the green parent button at the top right of the screen and enter your email address.
- Send your email address(es) to your child's teacher at [soea\\_lzacharias@tccsa.net](mailto:soea_lzacharias@tccsa.net)
- Clip and fill out the form below and return it to your child's teacher.

TEACHER NAME: acekinders

STUDENT NAME: Daxton Johnstone

PARENT E-MAIL ADDRESS(ES): \_\_\_\_\_


SIGNATURE: \_\_\_\_\_ DATE: \_\_\_\_\_



Dear Parent or Guardian:

Your child has access to award-winning digital resources through Kids A-Z, Learning A-Z's website created for students. After your child logs in, each website your child's teacher has subscribed to is shown. Your child can work on assignments or select other resources for reading and writing practice.

#### Website Resources for Your Student

	eBooks and eQuizzes at just-right reading levels (In English and Spanish)*
---	--


\* Access resources on mobile devices by downloading the Kids A-Z app from the app store. Data rates may apply.

#### Kids A-Z Login Instructions

Step 1: Go to [www.kidsa-z.com](http://www.kidsa-z.com)

Step 2: Enter or choose the teacher's username, acekinders

Step 3: Your child finds his or her username on the class chart,  Delaney Hewitt

Step 4: Your child enters his or her password, 

#### How to Register for and Receive Progress Reports

If you would like to receive activity and progress reports for your child and send him or her messages, you can register for parent access from your child's teacher. Once the teacher approves access, you can view reports and send your child messages by clicking on the parent link at the top of the screen at [www.kidsa-z.com](http://www.kidsa-z.com). Here are the three options for requesting access:

- After your child logs in, click on the green parent button at the top right of the screen and enter your email address.
- Send your email address(es) to your child's teacher at [soea\\_lzacharias@tccsa.net](mailto:soea_lzacharias@tccsa.net)
- Clip and fill out the form below and return it to your child's teacher.

TEACHER NAME: acekinders

STUDENT NAME: Delaney Hewitt

PARENT E-MAIL ADDRESS(ES): \_\_\_\_\_


SIGNATURE: \_\_\_\_\_ DATE: \_\_\_\_\_



Dear Parent or Guardian:

Your child has access to award-winning digital resources through Kids A-Z, Learning A-Z's website created for students. After your child logs in, each website your child's teacher has subscribed to is shown. Your child can work on assignments or select other resources for reading and writing practice.

#### Website Resources for Your Student

	eBooks and eQuizzes at just-right reading levels (In English and Spanish)*
---	--


\* Access resources on mobile devices by downloading the Kids A-Z app from the app store. Data rates may apply.

#### Kids A-Z Login Instructions

Step 1: Go to [www.kidsa-z.com](http://www.kidsa-z.com)

Step 2: Enter or choose the teacher's username, acekinders

Step 3: Your child finds his or her username on the class chart,  Easton Harter

Step 4: Your child enters his or her password, 

#### How to Register for and Receive Progress Reports

If you would like to receive activity and progress reports for your child and send him or her messages, you can register for parent access from your child's teacher. Once the teacher approves access, you can view reports and send your child messages by clicking on the parent link at the top of the screen at [www.kidsa-z.com](http://www.kidsa-z.com). Here are the three options for requesting access:

- After your child logs in, click on the green parent button at the top right of the screen and enter your email address.
- Send your email address(es) to your child's teacher at [soea\\_lzacharias@tccsa.net](mailto:soea_lzacharias@tccsa.net)
- Clip and fill out the form below and return it to your child's teacher.

TEACHER NAME: acekinders

STUDENT NAME: Easton Harter

PARENT E-MAIL ADDRESS(ES): \_\_\_\_\_

SIGNATURE: \_\_\_\_\_ DATE: \_\_\_\_\_






Dear Parent or Guardian:

Your child has access to award-winning digital resources through Kids A-Z, Learning A-Z's website created for students. After your child logs in, each website your child's teacher has subscribed to is shown. Your child can work on assignments or select other resources for reading and writing practice.

#### Website Resources for Your Student


	eBooks and eQuizzes at just-right reading levels (In English and Spanish)*
---	--


\* Access resources on mobile devices by downloading the Kids A-Z app from the app store. Data rates may apply.

#### Kids A-Z Login Instructions

Step 1: Go to [www.kidsa-z.com](http://www.kidsa-z.com)

Step 2: Enter or choose the teacher's username, acekinders

Step 3: Your child finds his or her username on the class chart,  Gabriel McFadden

Step 4: Your child enters his or her password, 

#### How to Register for and Receive Progress Reports

If you would like to receive activity and progress reports for your child and send him or her messages, you can register for parent access from your child's teacher. Once the teacher approves access, you can view reports and send your child messages by clicking on the parent link at the top of the screen at [www.kidsa-z.com](http://www.kidsa-z.com). Here are the three options for requesting access:

- After your child logs in, click on the green parent button at the top right of the screen and enter your email address.
- Send your email address(es) to your child's teacher at [soea\\_lzacharias@tccsa.net](mailto:soea_lzacharias@tccsa.net)
- Clip and fill out the form below and return it to your child's teacher.

TEACHER NAME: acekinders

STUDENT NAME: Gabriel McFadden

PARENT E-MAIL ADDRESS(ES): \_\_\_\_\_


SIGNATURE: \_\_\_\_\_ DATE: \_\_\_\_\_



Dear Parent or Guardian:

Your child has access to award-winning digital resources through Kids A-Z, Learning A-Z's website created for students. After your child logs in, each website your child's teacher has subscribed to is shown. Your child can work on assignments or select other resources for reading and writing practice.

#### Website Resources for Your Student


	eBooks and eQuizzes at just-right reading levels (In English and Spanish)*
---	--


\* Access resources on mobile devices by downloading the Kids A-Z app from the app store. Data rates may apply.

#### Kids A-Z Login Instructions

Step 1: Go to [www.kidsa-z.com](http://www.kidsa-z.com)

Step 2: Enter or choose the teacher's username, acekinders

Step 3: Your child finds his or her username on the class chart,  Hayden Gayheart

Step 4: Your child enters his or her password, 

#### How to Register for and Receive Progress Reports

If you would like to receive activity and progress reports for your child and send him or her messages, you can register for parent access from your child's teacher. Once the teacher approves access, you can view reports and send your child messages by clicking on the parent link at the top of the screen at [www.kidsa-z.com](http://www.kidsa-z.com). Here are the three options for requesting access:

- After your child logs in, click on the green parent button at the top right of the screen and enter your email address.
- Send your email address(es) to your child's teacher at [soea\\_lzacharias@tccsa.net](mailto:soea_lzacharias@tccsa.net)
- Clip and fill out the form below and return it to your child's teacher.

TEACHER NAME: acekinders

STUDENT NAME: Hayden Gayheart

PARENT E-MAIL ADDRESS(ES): \_\_\_\_\_


SIGNATURE: \_\_\_\_\_ DATE: \_\_\_\_\_



Dear Parent or Guardian:

Your child has access to award-winning digital resources through Kids A-Z, Learning A-Z's website created for students. After your child logs in, each website your child's teacher has subscribed to is shown. Your child can work on assignments or select other resources for reading and writing practice.

#### Website Resources for Your Student


	eBooks and eQuizzes at just-right reading levels (In English and Spanish)*
---	--



\* Access resources on mobile devices by downloading the Kids A-Z app from the app store. Data rates may apply.

#### Kids A-Z Login Instructions

Step 1: Go to [www.kidsa-z.com](http://www.kidsa-z.com)

Step 2: Enter or choose the teacher's username, acekinders

Step 3: Your child finds his or her username on the class chart,  Isaac Zimmerly

Step 4: Your child enters his or her password,  

#### How to Register for and Receive Progress Reports

If you would like to receive activity and progress reports for your child and send him or her messages, you can register for parent access from your child's teacher. Once the teacher approves access, you can view reports and send your child messages by clicking on the parent link at the top of the screen at [www.kidsa-z.com](http://www.kidsa-z.com). Here are the three options for requesting access:

- After your child logs in, click on the green parent button at the top right of the screen and enter your email address.
- Send your email address(es) to your child's teacher at [soea\\_lzacharias@tccsa.net](mailto:soea_lzacharias@tccsa.net)
- Clip and fill out the form below and return it to your child's teacher.

TEACHER NAME: acekinders

STUDENT NAME: Isaac Zimmerly

PARENT E-MAIL ADDRESS(ES): \_\_\_\_\_


SIGNATURE: \_\_\_\_\_ DATE: \_\_\_\_\_



Dear Parent or Guardian:

Your child has access to award-winning digital resources through Kids A-Z, Learning A-Z's website created for students. After your child logs in, each website your child's teacher has subscribed to is shown. Your child can work on assignments or select other resources for reading and writing practice.

#### Website Resources for Your Student


	eBooks and eQuizzes at just-right reading levels (In English and Spanish)*
---	--


\* Access resources on mobile devices by downloading the Kids A-Z app from the app store. Data rates may apply.

#### Kids A-Z Login Instructions

Step 1: Go to [www.kidsa-z.com](http://www.kidsa-z.com)

Step 2: Enter or choose the teacher's username, acekinders

Step 3: Your child finds his or her username on the class chart,  Jaiden Myers

Step 4: Your child enters his or her password, 

#### How to Register for and Receive Progress Reports

If you would like to receive activity and progress reports for your child and send him or her messages, you can register for parent access from your child's teacher. Once the teacher approves access, you can view reports and send your child messages by clicking on the parent link at the top of the screen at [www.kidsa-z.com](http://www.kidsa-z.com). Here are the three options for requesting access:

- After your child logs in, click on the green parent button at the top right of the screen and enter your email address.
- Send your email address(es) to your child's teacher at [soea\\_lzacharias@tccsa.net](mailto:soea_lzacharias@tccsa.net)
- Clip and fill out the form below and return it to your child's teacher.

TEACHER NAME: acekinders

STUDENT NAME: Jaiden Myers

PARENT E-MAIL ADDRESS(ES): \_\_\_\_\_


SIGNATURE: \_\_\_\_\_ DATE: \_\_\_\_\_



Dear Parent or Guardian:

Your child has access to award-winning digital resources through Kids A-Z, Learning A-Z's website created for students. After your child logs in, each website your child's teacher has subscribed to is shown. Your child can work on assignments or select other resources for reading and writing practice.

#### Website Resources for Your Student

	eBooks and eQuizzes at just-right reading levels (In English and Spanish)*
---	--


\* Access resources on mobile devices by downloading the Kids A-Z app from the app store. Data rates may apply.

#### Kids A-Z Login Instructions

Step 1: Go to [www.kidsa-z.com](http://www.kidsa-z.com)

Step 2: Enter or choose the teacher's username, acekinders

Step 3: Your child finds his or her username on the class chart,  Julie Miller

Step 4: Your child enters his or her password, 

#### How to Register for and Receive Progress Reports

If you would like to receive activity and progress reports for your child and send him or her messages, you can register for parent access from your child's teacher. Once the teacher approves access, you can view reports and send your child messages by clicking on the parent link at the top of the screen at [www.kidsa-z.com](http://www.kidsa-z.com). Here are the three options for requesting access:

- After your child logs in, click on the green parent button at the top right of the screen and enter your email address.
- Send your email address(es) to your child's teacher at [soea\\_lzacharias@tccsa.net](mailto:soea_lzacharias@tccsa.net)
- Clip and fill out the form below and return it to your child's teacher.

TEACHER NAME: acekinders

STUDENT NAME: Julie Miller

PARENT E-MAIL ADDRESS(ES): \_\_\_\_\_


SIGNATURE: \_\_\_\_\_ DATE: \_\_\_\_\_



Dear Parent or Guardian:

Your child has access to award-winning digital resources through Kids A-Z, Learning A-Z's website created for students. After your child logs in, each website your child's teacher has subscribed to is shown. Your child can work on assignments or select other resources for reading and writing practice.

#### Website Resources for Your Student


	eBooks and eQuizzes at just-right reading levels (In English and Spanish)*
---	--


\* Access resources on mobile devices by downloading the Kids A-Z app from the app store. Data rates may apply.

#### Kids A-Z Login Instructions

Step 1: Go to [www.kidsa-z.com](http://www.kidsa-z.com)

Step 2: Enter or choose the teacher's username, acekinders

Step 3: Your child finds his or her username on the class chart,  Klarke Howard

Step 4: Your child enters his or her password, 

#### How to Register for and Receive Progress Reports

If you would like to receive activity and progress reports for your child and send him or her messages, you can register for parent access from your child's teacher. Once the teacher approves access, you can view reports and send your child messages by clicking on the parent link at the top of the screen at [www.kidsa-z.com](http://www.kidsa-z.com). Here are the three options for requesting access:

- After your child logs in, click on the green parent button at the top right of the screen and enter your email address.
- Send your email address(es) to your child's teacher at [soea\\_lzacharias@tccsa.net](mailto:soea_lzacharias@tccsa.net)
- Clip and fill out the form below and return it to your child's teacher.

TEACHER NAME: acekinders

STUDENT NAME: Klarke Howard

PARENT E-MAIL ADDRESS(ES): \_\_\_\_\_


SIGNATURE: \_\_\_\_\_ DATE: \_\_\_\_\_



Dear Parent or Guardian:

Your child has access to award-winning digital resources through Kids A-Z, Learning A-Z's website created for students. After your child logs in, each website your child's teacher has subscribed to is shown. Your child can work on assignments or select other resources for reading and writing practice.

#### Website Resources for Your Student


	eBooks and eQuizzes at just-right reading levels (In English and Spanish)*
---	--


\* Access resources on mobile devices by downloading the Kids A-Z app from the app store. Data rates may apply.

#### Kids A-Z Login Instructions

Step 1: Go to [www.kidsa-z.com](http://www.kidsa-z.com)

Step 2: Enter or choose the teacher's username, acekinders

Step 3: Your child finds his or her username on the class chart,  Kolton Cross

Step 4: Your child enters his or her password, 

#### How to Register for and Receive Progress Reports

If you would like to receive activity and progress reports for your child and send him or her messages, you can register for parent access from your child's teacher. Once the teacher approves access, you can view reports and send your child messages by clicking on the parent link at the top of the screen at [www.kidsa-z.com](http://www.kidsa-z.com). Here are the three options for requesting access:

- After your child logs in, click on the green parent button at the top right of the screen and enter your email address.
- Send your email address(es) to your child's teacher at [soea\\_lzacharias@tccsa.net](mailto:soea_lzacharias@tccsa.net)
- Clip and fill out the form below and return it to your child's teacher.

TEACHER NAME: acekinders

STUDENT NAME: Kolton Cross

PARENT E-MAIL ADDRESS(ES): \_\_\_\_\_


SIGNATURE: \_\_\_\_\_ DATE: \_\_\_\_\_



Dear Parent or Guardian:

Your child has access to award-winning digital resources through Kids A-Z, Learning A-Z's website created for students. After your child logs in, each website your child's teacher has subscribed to is shown. Your child can work on assignments or select other resources for reading and writing practice.

#### Website Resources for Your Student


	eBooks and eQuizzes at just-right reading levels (In English and Spanish)*
---	--


\* Access resources on mobile devices by downloading the Kids A-Z app from the app store. Data rates may apply.

#### Kids A-Z Login Instructions

Step 1: Go to [www.kidsa-z.com](http://www.kidsa-z.com)

Step 2: Enter or choose the teacher's username, acekinders

Step 3: Your child finds his or her username on the class chart,  Leland Hochstetler

Step 4: Your child enters his or her password, 

#### How to Register for and Receive Progress Reports

If you would like to receive activity and progress reports for your child and send him or her messages, you can register for parent access from your child's teacher. Once the teacher approves access, you can view reports and send your child messages by clicking on the parent link at the top of the screen at [www.kidsa-z.com](http://www.kidsa-z.com). Here are the three options for requesting access:

- After your child logs in, click on the green parent button at the top right of the screen and enter your email address.
- Send your email address(es) to your child's teacher at [soea\\_lzacharias@tccsa.net](mailto:soea_lzacharias@tccsa.net)
- Clip and fill out the form below and return it to your child's teacher.

TEACHER NAME: acekinders

STUDENT NAME: Leland Hochstetler

PARENT E-MAIL ADDRESS(ES): \_\_\_\_\_

SIGNATURE: \_\_\_\_\_ DATE: \_\_\_\_\_






Dear Parent or Guardian:

Your child has access to award-winning digital resources through Kids A-Z, Learning A-Z's website created for students. After your child logs in, each website your child's teacher has subscribed to is shown. Your child can work on assignments or select other resources for reading and writing practice.

#### Website Resources for Your Student


	eBooks and eQuizzes at just-right reading levels (In English and Spanish)*
---	--



\* Access resources on mobile devices by downloading the Kids A-Z app from the app store. Data rates may apply.

#### Kids A-Z Login Instructions

Step 1: Go to [www.kidsa-z.com](http://www.kidsa-z.com)

Step 2: Enter or choose the teacher's username, acekinders

Step 3: Your child finds his or her username on the class chart,  Lydia Windom

Step 4: Your child enters his or her password,  

#### How to Register for and Receive Progress Reports

If you would like to receive activity and progress reports for your child and send him or her messages, you can register for parent access from your child's teacher. Once the teacher approves access, you can view reports and send your child messages by clicking on the parent link at the top of the screen at [www.kidsa-z.com](http://www.kidsa-z.com). Here are the three options for requesting access:

- After your child logs in, click on the green parent button at the top right of the screen and enter your email address.
- Send your email address(es) to your child's teacher at [soea\\_lzacharias@tccsa.net](mailto:soea_lzacharias@tccsa.net)
- Clip and fill out the form below and return it to your child's teacher.

TEACHER NAME: acekinders

STUDENT NAME: Lydia Windom

PARENT E-MAIL ADDRESS(ES): \_\_\_\_\_


SIGNATURE: \_\_\_\_\_ DATE: \_\_\_\_\_



Dear Parent or Guardian:

Your child has access to award-winning digital resources through Kids A-Z, Learning A-Z's website created for students. After your child logs in, each website your child's teacher has subscribed to is shown. Your child can work on assignments or select other resources for reading and writing practice.

#### Website Resources for Your Student


	eBooks and eQuizzes at just-right reading levels (In English and Spanish)*
---	--


\* Access resources on mobile devices by downloading the Kids A-Z app from the app store. Data rates may apply.

#### Kids A-Z Login Instructions

Step 1: Go to [www.kidsa-z.com](http://www.kidsa-z.com)

Step 2: Enter or choose the teacher's username, acekinders

Step 3: Your child finds his or her username on the class chart,  Madisyn Euga

Step 4: Your child enters his or her password, 

#### How to Register for and Receive Progress Reports

If you would like to receive activity and progress reports for your child and send him or her messages, you can register for parent access from your child's teacher. Once the teacher approves access, you can view reports and send your child messages by clicking on the parent link at the top of the screen at [www.kidsa-z.com](http://www.kidsa-z.com). Here are the three options for requesting access:

- After your child logs in, click on the green parent button at the top right of the screen and enter your email address.
- Send your email address(es) to your child's teacher at [soea\\_lzacharias@tccsa.net](mailto:soea_lzacharias@tccsa.net)
- Clip and fill out the form below and return it to your child's teacher.

TEACHER NAME: acekinders

STUDENT NAME: Madisyn Euga

PARENT E-MAIL ADDRESS(ES): \_\_\_\_\_


SIGNATURE: \_\_\_\_\_ DATE: \_\_\_\_\_



Dear Parent or Guardian:

Your child has access to award-winning digital resources through Kids A-Z, Learning A-Z's website created for students. After your child logs in, each website your child's teacher has subscribed to is shown. Your child can work on assignments or select other resources for reading and writing practice.

#### Website Resources for Your Student


	eBooks and eQuizzes at just-right reading levels (In English and Spanish)*
---	--



\* Access resources on mobile devices by downloading the Kids A-Z app from the app store. Data rates may apply.

#### Kids A-Z Login Instructions

Step 1: Go to [www.kidsa-z.com](http://www.kidsa-z.com)

Step 2: Enter or choose the teacher's username, acekinders

Step 3: Your child finds his or her username on the class chart,  Merlin Yoder

Step 4: Your child enters his or her password,  

#### How to Register for and Receive Progress Reports

If you would like to receive activity and progress reports for your child and send him or her messages, you can register for parent access from your child's teacher. Once the teacher approves access, you can view reports and send your child messages by clicking on the parent link at the top of the screen at [www.kidsa-z.com](http://www.kidsa-z.com). Here are the three options for requesting access:

- After your child logs in, click on the green parent button at the top right of the screen and enter your email address.
- Send your email address(es) to your child's teacher at [soea\\_lzacharias@tccsa.net](mailto:soea_lzacharias@tccsa.net)
- Clip and fill out the form below and return it to your child's teacher.

TEACHER NAME: acekinders

STUDENT NAME: Merlin Yoder

PARENT E-MAIL ADDRESS(ES): \_\_\_\_\_


SIGNATURE: \_\_\_\_\_ DATE: \_\_\_\_\_



Dear Parent or Guardian:

Your child has access to award-winning digital resources through Kids A-Z, Learning A-Z's website created for students. After your child logs in, each website your child's teacher has subscribed to is shown. Your child can work on assignments or select other resources for reading and writing practice.

#### Website Resources for Your Student


	eBooks and eQuizzes at just-right reading levels (In English and Spanish)*
---	--



\* Access resources on mobile devices by downloading the Kids A-Z app from the app store. Data rates may apply.

#### Kids A-Z Login Instructions

Step 1: Go to [www.kidsa-z.com](http://www.kidsa-z.com)

Step 2: Enter or choose the teacher's username, acekinders

Step 3: Your child finds his or her username on the class chart,  Merritt Young

Step 4: Your child enters his or her password,  

#### How to Register for and Receive Progress Reports

If you would like to receive activity and progress reports for your child and send him or her messages, you can register for parent access from your child's teacher. Once the teacher approves access, you can view reports and send your child messages by clicking on the parent link at the top of the screen at [www.kidsa-z.com](http://www.kidsa-z.com). Here are the three options for requesting access:

- After your child logs in, click on the green parent button at the top right of the screen and enter your email address.
- Send your email address(es) to your child's teacher at [soea\\_lzacharias@tccsa.net](mailto:soea_lzacharias@tccsa.net)
- Clip and fill out the form below and return it to your child's teacher.

TEACHER NAME: acekinders

STUDENT NAME: Merritt Young

PARENT E-MAIL ADDRESS(ES): \_\_\_\_\_


SIGNATURE: \_\_\_\_\_ DATE: \_\_\_\_\_



Dear Parent or Guardian:

Your child has access to award-winning digital resources through Kids A-Z, Learning A-Z's website created for students. After your child logs in, each website your child's teacher has subscribed to is shown. Your child can work on assignments or select other resources for reading and writing practice.

#### Website Resources for Your Student


	eBooks and eQuizzes at just-right reading levels (In English and Spanish)*
---	--



\* Access resources on mobile devices by downloading the Kids A-Z app from the app store. Data rates may apply.

#### Kids A-Z Login Instructions

Step 1: Go to [www.kidsa-z.com](http://www.kidsa-z.com)

Step 2: Enter or choose the teacher's username, acekinders

Step 3: Your child finds his or her username on the class chart,  Octavia Burrows

Step 4: Your child enters his or her password,  

#### How to Register for and Receive Progress Reports

If you would like to receive activity and progress reports for your child and send him or her messages, you can register for parent access from your child's teacher. Once the teacher approves access, you can view reports and send your child messages by clicking on the parent link at the top of the screen at [www.kidsa-z.com](http://www.kidsa-z.com). Here are the three options for requesting access:

- After your child logs in, click on the green parent button at the top right of the screen and enter your email address.
- Send your email address(es) to your child's teacher at [soea\\_lzacharias@tccsa.net](mailto:soea_lzacharias@tccsa.net)
- Clip and fill out the form below and return it to your child's teacher.

TEACHER NAME: acekinders

STUDENT NAME: Octavia Burrows

PARENT E-MAIL ADDRESS(ES): \_\_\_\_\_


SIGNATURE: \_\_\_\_\_ DATE: \_\_\_\_\_



Dear Parent or Guardian:

Your child has access to award-winning digital resources through Kids A-Z, Learning A-Z's website created for students. After your child logs in, each website your child's teacher has subscribed to is shown. Your child can work on assignments or select other resources for reading and writing practice.

#### Website Resources for Your Student

	eBooks and eQuizzes at just-right reading levels (In English and Spanish)*
---	--



\* Access resources on mobile devices by downloading the Kids A-Z app from the app store. Data rates may apply.

#### Kids A-Z Login Instructions

Step 1: Go to [www.kidsa-z.com](http://www.kidsa-z.com)

Step 2: Enter or choose the teacher's username, acekinders

Step 3: Your child finds his or her username on the class chart,  Paislee Weaver

Step 4: Your child enters his or her password,  

#### How to Register for and Receive Progress Reports

If you would like to receive activity and progress reports for your child and send him or her messages, you can register for parent access from your child's teacher. Once the teacher approves access, you can view reports and send your child messages by clicking on the parent link at the top of the screen at [www.kidsa-z.com](http://www.kidsa-z.com). Here are the three options for requesting access:

- After your child logs in, click on the green parent button at the top right of the screen and enter your email address.
- Send your email address(es) to your child's teacher at [soea\\_lzacharias@tccsa.net](mailto:soea_lzacharias@tccsa.net)
- Clip and fill out the form below and return it to your child's teacher.

TEACHER NAME: acekinders

STUDENT NAME: Paislee Weaver

PARENT E-MAIL ADDRESS(ES): \_\_\_\_\_


SIGNATURE: \_\_\_\_\_ DATE: \_\_\_\_\_



Dear Parent or Guardian:

Your child has access to award-winning digital resources through Kids A-Z, Learning A-Z's website created for students. After your child logs in, each website your child's teacher has subscribed to is shown. Your child can work on assignments or select other resources for reading and writing practice.

#### Website Resources for Your Student


	eBooks and eQuizzes at just-right reading levels (In English and Spanish)*
---	--


\* Access resources on mobile devices by downloading the Kids A-Z app from the app store. Data rates may apply.

#### Kids A-Z Login Instructions

Step 1: Go to [www.kidsa-z.com](http://www.kidsa-z.com)

Step 2: Enter or choose the teacher's username, acekinders

Step 3: Your child finds his or her username on the class chart,  Parker Nelson

Step 4: Your child enters his or her password, 

#### How to Register for and Receive Progress Reports

If you would like to receive activity and progress reports for your child and send him or her messages, you can register for parent access from your child's teacher. Once the teacher approves access, you can view reports and send your child messages by clicking on the parent link at the top of the screen at [www.kidsa-z.com](http://www.kidsa-z.com). Here are the three options for requesting access:

- After your child logs in, click on the green parent button at the top right of the screen and enter your email address.
- Send your email address(es) to your child's teacher at [soea\\_lzacharias@tccsa.net](mailto:soea_lzacharias@tccsa.net)
- Clip and fill out the form below and return it to your child's teacher.

TEACHER NAME: acekinders

STUDENT NAME: Parker Nelson

PARENT E-MAIL ADDRESS(ES): \_\_\_\_\_


SIGNATURE: \_\_\_\_\_ DATE: \_\_\_\_\_



Dear Parent or Guardian:

Your child has access to award-winning digital resources through Kids A-Z, Learning A-Z's website created for students. After your child logs in, each website your child's teacher has subscribed to is shown. Your child can work on assignments or select other resources for reading and writing practice.

#### Website Resources for Your Student

	eBooks and eQuizzes at just-right reading levels (In English and Spanish)*
---	--



\* Access resources on mobile devices by downloading the Kids A-Z app from the app store. Data rates may apply.

#### Kids A-Z Login Instructions

Step 1: Go to [www.kidsa-z.com](http://www.kidsa-z.com)

Step 2: Enter or choose the teacher's username, acekinders

Step 3: Your child finds his or her username on the class chart,  Rebekah Yoder

Step 4: Your child enters his or her password,  

#### How to Register for and Receive Progress Reports

If you would like to receive activity and progress reports for your child and send him or her messages, you can register for parent access from your child's teacher. Once the teacher approves access, you can view reports and send your child messages by clicking on the parent link at the top of the screen at [www.kidsa-z.com](http://www.kidsa-z.com). Here are the three options for requesting access:

- After your child logs in, click on the green parent button at the top right of the screen and enter your email address.
- Send your email address(es) to your child's teacher at [soea\\_lzacharias@tccsa.net](mailto:soea_lzacharias@tccsa.net)
- Clip and fill out the form below and return it to your child's teacher.

TEACHER NAME: acekinders

STUDENT NAME: Rebekah Yoder

PARENT E-MAIL ADDRESS(ES): \_\_\_\_\_

SIGNATURE: \_\_\_\_\_ DATE: \_\_\_\_\_






Dear Parent or Guardian:

Your child has access to award-winning digital resources through Kids A-Z, Learning A-Z's website created for students. After your child logs in, each website your child's teacher has subscribed to is shown. Your child can work on assignments or select other resources for reading and writing practice.

### Website Resources for Your Student


	eBooks and eQuizzes at just-right reading levels (In English and Spanish)*
---	--


\* Access resources on mobile devices by downloading the Kids A-Z app from the app store. Data rates may apply.

### Kids A-Z Login Instructions

Step 1: Go to [www.kidsa-z.com](http://www.kidsa-z.com)

Step 2: Enter or choose the teacher's username, acekinders

Step 3: Your child finds his or her username on the class chart,  Rielyn Brinkerhoff

Step 4: Your child enters his or her password, 

### How to Register for and Receive Progress Reports

If you would like to receive activity and progress reports for your child and send him or her messages, you can register for parent access from your child's teacher. Once the teacher approves access, you can view reports and send your child messages by clicking on the parent link at the top of the screen at [www.kidsa-z.com](http://www.kidsa-z.com). Here are the three options for requesting access:

- After your child logs in, click on the green parent button at the top right of the screen and enter your email address.
- Send your email address(es) to your child's teacher at [soea\\_lzacharias@tccsa.net](mailto:soea_lzacharias@tccsa.net)
- Clip and fill out the form below and return it to your child's teacher.

TEACHER NAME: acekinders

STUDENT NAME: Rielyn Brinkerhoff

PARENT E-MAIL ADDRESS(ES): \_\_\_\_\_


SIGNATURE: \_\_\_\_\_ DATE: \_\_\_\_\_



Dear Parent or Guardian:

Your child has access to award-winning digital resources through Kids A-Z, Learning A-Z's website created for students. After your child logs in, each website your child's teacher has subscribed to is shown. Your child can work on assignments or select other resources for reading and writing practice.

#### Website Resources for Your Student

	eBooks and eQuizzes at just-right reading levels (In English and Spanish)*
---	--


\* Access resources on mobile devices by downloading the Kids A-Z app from the app store. Data rates may apply.

#### Kids A-Z Login Instructions

Step 1: Go to [www.kidsa-z.com](http://www.kidsa-z.com)

Step 2: Enter or choose the teacher's username, acekinders

Step 3: Your child finds his or her username on the class chart,  Ronin Morgan

Step 4: Your child enters his or her password, 

#### How to Register for and Receive Progress Reports

If you would like to receive activity and progress reports for your child and send him or her messages, you can register for parent access from your child's teacher. Once the teacher approves access, you can view reports and send your child messages by clicking on the parent link at the top of the screen at [www.kidsa-z.com](http://www.kidsa-z.com). Here are the three options for requesting access:

- After your child logs in, click on the green parent button at the top right of the screen and enter your email address.
- Send your email address(es) to your child's teacher at [soea\\_lzacharias@tccsa.net](mailto:soea_lzacharias@tccsa.net)
- Clip and fill out the form below and return it to your child's teacher.

TEACHER NAME: acekinders

STUDENT NAME: Ronin Morgan

PARENT E-MAIL ADDRESS(ES): \_\_\_\_\_


SIGNATURE: \_\_\_\_\_ DATE: \_\_\_\_\_



Dear Parent or Guardian:

Your child has access to award-winning digital resources through Kids A-Z, Learning A-Z's website created for students. After your child logs in, each website your child's teacher has subscribed to is shown. Your child can work on assignments or select other resources for reading and writing practice.

#### Website Resources for Your Student

	eBooks and eQuizzes at just-right reading levels (In English and Spanish)*
---	--


\* Access resources on mobile devices by downloading the Kids A-Z app from the app store. Data rates may apply.

#### Kids A-Z Login Instructions

Step 1: Go to [www.kidsa-z.com](http://www.kidsa-z.com)

Step 2: Enter or choose the teacher's username, acekinders

Step 3: Your child finds his or her username on the class chart,  Ryker Berry

Step 4: Your child enters his or her password, 

#### How to Register for and Receive Progress Reports

If you would like to receive activity and progress reports for your child and send him or her messages, you can register for parent access from your child's teacher. Once the teacher approves access, you can view reports and send your child messages by clicking on the parent link at the top of the screen at [www.kidsa-z.com](http://www.kidsa-z.com). Here are the three options for requesting access:

- After your child logs in, click on the green parent button at the top right of the screen and enter your email address.
- Send your email address(es) to your child's teacher at [soea\\_lzacharias@tccsa.net](mailto:soea_lzacharias@tccsa.net)
- Clip and fill out the form below and return it to your child's teacher.

TEACHER NAME: acekinders

STUDENT NAME: Ryker Berry

PARENT E-MAIL ADDRESS(ES): \_\_\_\_\_


SIGNATURE: \_\_\_\_\_ DATE: \_\_\_\_\_



Dear Parent or Guardian:

Your child has access to award-winning digital resources through Kids A-Z, Learning A-Z's website created for students. After your child logs in, each website your child's teacher has subscribed to is shown. Your child can work on assignments or select other resources for reading and writing practice.

#### Website Resources for Your Student


	eBooks and eQuizzes at just-right reading levels (In English and Spanish)*
---	--


\* Access resources on mobile devices by downloading the Kids A-Z app from the app store. Data rates may apply.

#### Kids A-Z Login Instructions

Step 1: Go to [www.kidsa-z.com](http://www.kidsa-z.com)

Step 2: Enter or choose the teacher's username, acekinders

Step 3: Your child finds his or her username on the class chart,  Sammy Gaoa

Step 4: Your child enters his or her password, 

#### How to Register for and Receive Progress Reports

If you would like to receive activity and progress reports for your child and send him or her messages, you can register for parent access from your child's teacher. Once the teacher approves access, you can view reports and send your child messages by clicking on the parent link at the top of the screen at [www.kidsa-z.com](http://www.kidsa-z.com). Here are the three options for requesting access:

- After your child logs in, click on the green parent button at the top right of the screen and enter your email address.
- Send your email address(es) to your child's teacher at [soea\\_lzacharias@tccsa.net](mailto:soea_lzacharias@tccsa.net)
- Clip and fill out the form below and return it to your child's teacher.

TEACHER NAME: acekinders

STUDENT NAME: Sammy Gaoa

PARENT E-MAIL ADDRESS(ES): \_\_\_\_\_


SIGNATURE: \_\_\_\_\_ DATE: \_\_\_\_\_



Dear Parent or Guardian:

Your child has access to award-winning digital resources through Kids A-Z, Learning A-Z's website created for students. After your child logs in, each website your child's teacher has subscribed to is shown. Your child can work on assignments or select other resources for reading and writing practice.

#### Website Resources for Your Student


	eBooks and eQuizzes at just-right reading levels (In English and Spanish)*
---	--


\* Access resources on mobile devices by downloading the Kids A-Z app from the app store. Data rates may apply.

#### Kids A-Z Login Instructions

Step 1: Go to [www.kidsa-z.com](http://www.kidsa-z.com)

Step 2: Enter or choose the teacher's username, acekinders

Step 3: Your child finds his or her username on the class chart,  Savannah Henthorne

Step 4: Your child enters his or her password, 

#### How to Register for and Receive Progress Reports

If you would like to receive activity and progress reports for your child and send him or her messages, you can register for parent access from your child's teacher. Once the teacher approves access, you can view reports and send your child messages by clicking on the parent link at the top of the screen at [www.kidsa-z.com](http://www.kidsa-z.com). Here are the three options for requesting access:

- After your child logs in, click on the green parent button at the top right of the screen and enter your email address.
- Send your email address(es) to your child's teacher at [soea\\_lzacharias@tccsa.net](mailto:soea_lzacharias@tccsa.net)
- Clip and fill out the form below and return it to your child's teacher.

TEACHER NAME: acekinders

STUDENT NAME: Savannah Henthorne

PARENT E-MAIL ADDRESS(ES): \_\_\_\_\_


SIGNATURE: \_\_\_\_\_ DATE: \_\_\_\_\_



Dear Parent or Guardian:

Your child has access to award-winning digital resources through Kids A-Z, Learning A-Z's website created for students. After your child logs in, each website your child's teacher has subscribed to is shown. Your child can work on assignments or select other resources for reading and writing practice.

#### Website Resources for Your Student


	eBooks and eQuizzes at just-right reading levels (In English and Spanish)*
---	--



\* Access resources on mobile devices by downloading the Kids A-Z app from the app store. Data rates may apply.

#### Kids A-Z Login Instructions

Step 1: Go to [www.kidsa-z.com](http://www.kidsa-z.com)

Step 2: Enter or choose the teacher's username, acekinders

Step 3: Your child finds his or her username on the class chart,  Whyatt Sears

Step 4: Your child enters his or her password,  

#### How to Register for and Receive Progress Reports

If you would like to receive activity and progress reports for your child and send him or her messages, you can register for parent access from your child's teacher. Once the teacher approves access, you can view reports and send your child messages by clicking on the parent link at the top of the screen at [www.kidsa-z.com](http://www.kidsa-z.com). Here are the three options for requesting access:

- After your child logs in, click on the green parent button at the top right of the screen and enter your email address.
- Send your email address(es) to your child's teacher at [soea\\_lzacharias@tccsa.net](mailto:soea_lzacharias@tccsa.net)
- Clip and fill out the form below and return it to your child's teacher.

TEACHER NAME: acekinders

STUDENT NAME: Whyatt Sears

PARENT E-MAIL ADDRESS(ES): \_\_\_\_\_

SIGNATURE: \_\_\_\_\_ DATE: \_\_\_\_\_



